Belle results on hyperon spectroscopy and future prospects at Belle II

Kiyoshi Tanida <kytanida@gmail.com> (Japan Atomic Energy Agency) Workshop on Hadron Spectroscopy with Strangeness (@Glasgow U.) 3 April 2024



Flavored Baryons in e⁺e⁻ Collider

 Electron-positron colliders (CLEO, Belle, Babar, BESIII...) are known to be useful for mesons, especially, quarkonia.

 Today, I will demonstrate they are also good for hyperons by showing some of the recent results by Belle.

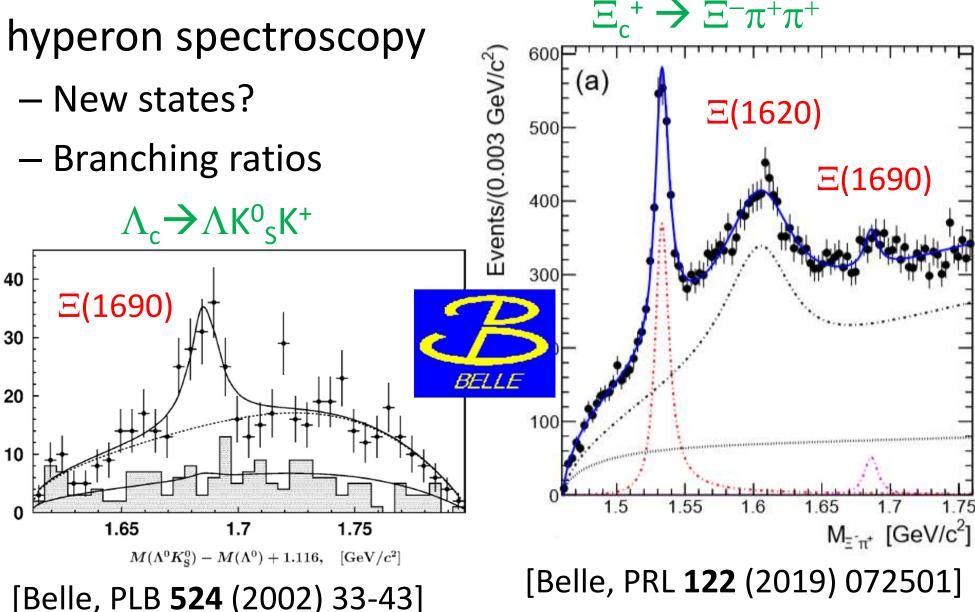
Why e⁺e⁻ colliders?

- Small background
 - $-e^+e^- \rightarrow Q\overline{Q}$ production is flavor blind. Only (charge)² matters \rightarrow Good for heavy quarks.
- Missing mass spectroscopy is possible
 - Absolute branching fraction
 - Study of decays with missing particles (n, v, ...)
- Fragmentation+decays from bottom and charm
 - Abundant production of charmed baryons and hyperons.
 - Multi-strange baryons ($\Xi \& \Omega$) are also accessible.

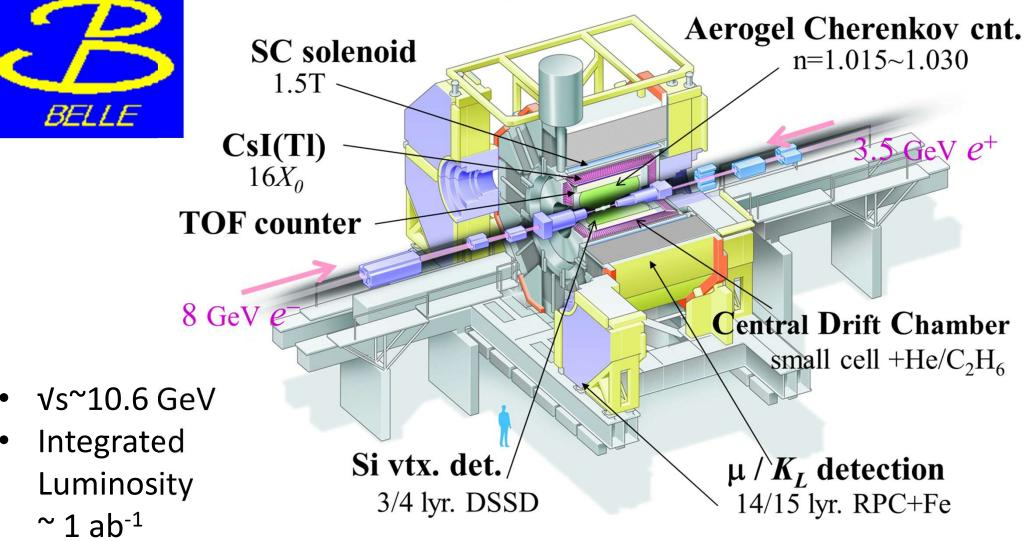
Hyperons from charmed baryon decays

New source for hyperon spectroscopy

 $Entries/(5 MeV/c^2)$



Belle experiment



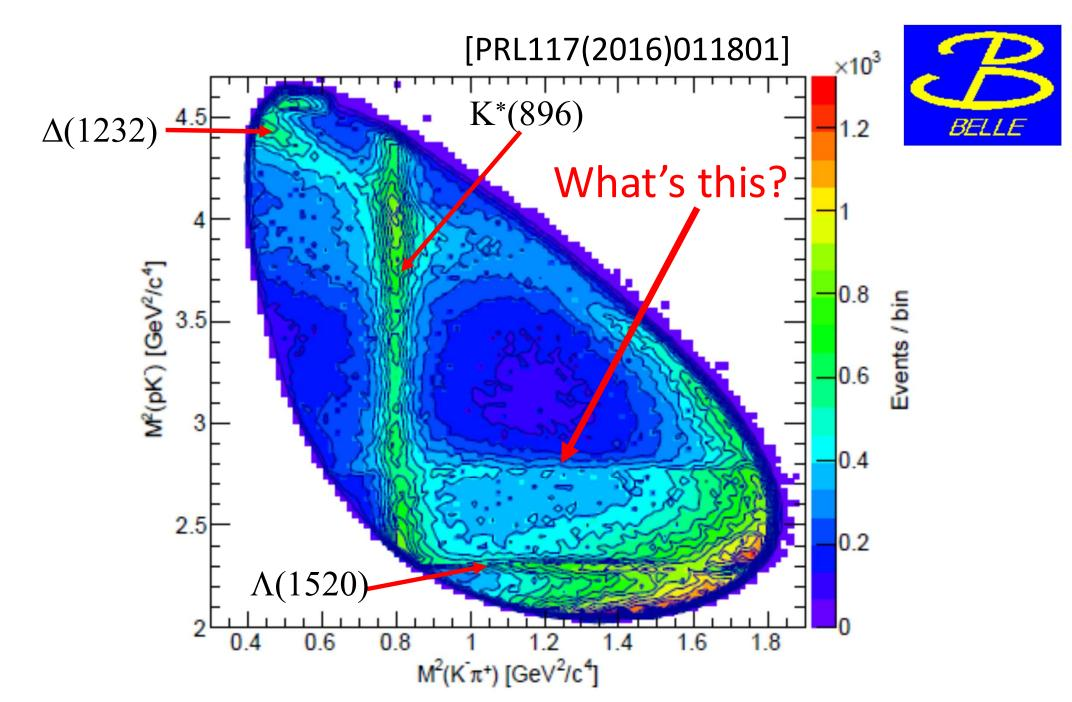
- Almost 4π, good momentum resolution (Δp/p~0.1%), EM calorimeter, PID & Si Vertex detector
- Finished >10 years ago, still producing ~20 papers/year

Topics of the day

- 1. $\Lambda_c \rightarrow \Lambda \eta \pi^+$ and Λ (1670)[PRD103 (2021) 052005]
- 2. Identification of Threshold cusp in $\Lambda_c \rightarrow pK^-\pi^+$ [PRD108.L031104(2023)]
- 3. Peak at $\overline{K}N$ threshold in $\Lambda_c \rightarrow \Lambda \pi^+ \pi^+ \pi^-$ [PRL130(2023)151903]
- 4. $\Omega_{c} \rightarrow \Omega(2012)\pi^{+}$ [Belle, PRD104 (2021) 052005]
- 5. $\Omega(2012) \rightarrow \Xi(1530)\overline{K}$ [arXiv:2207.03090]
- 6. Belle II Prospects
- 7. Summary

1. $\Lambda_c \rightarrow \Lambda \eta \pi^+$ and $\Lambda(1670)$ [PRD103 (2021) 052005]

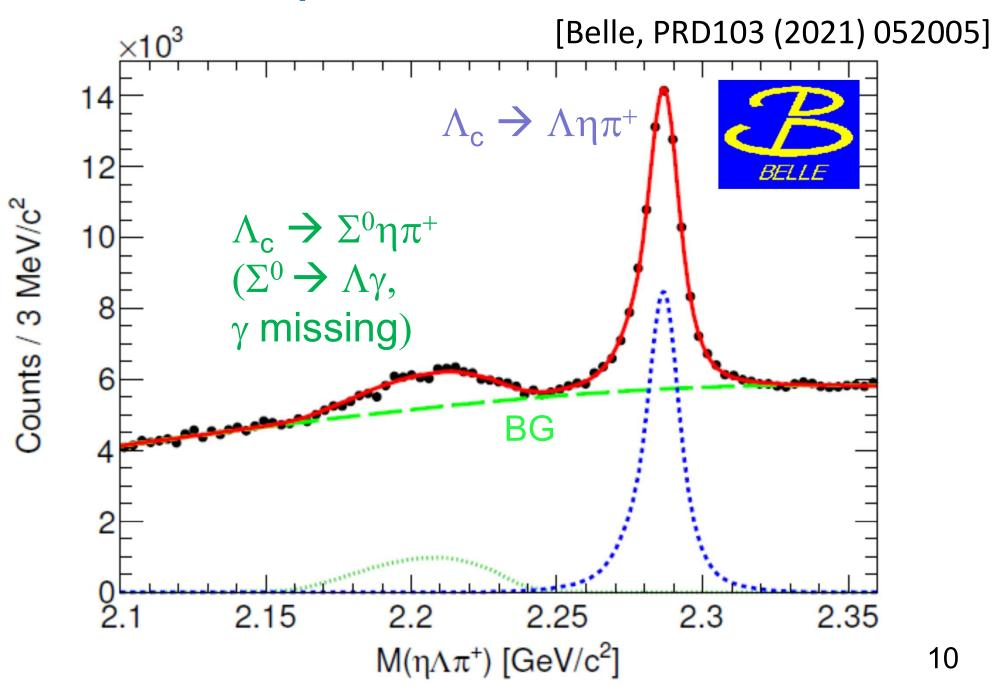
Peak structure in $\Lambda_c \rightarrow pK^-\pi^+$



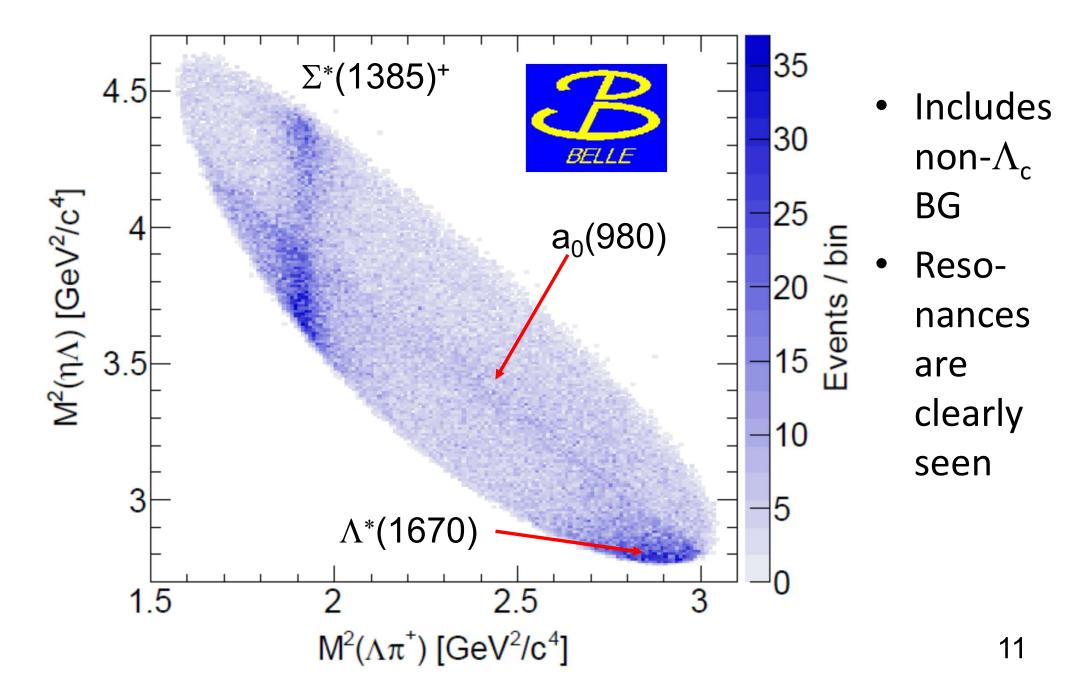
What's this?

- The peak position is ~1663 MeV, near the $\Lambda\eta$ threshold (1663.5 MeV)
- Width is ~10 MeV, significantly narrower than $\Lambda,$ Σ resonances in this region
 - Λ(1670): 25-50 MeV
 - $-\Sigma$ (1660): 40-200 MeV
 - $-\Sigma$ (1670): 40-80 MeV
 - Λ(1690): ~60 MeV
- No such narrow states are theoretically predicted in this region – new exotic resonance?
- Is it seen in other channels? E.g., $\Lambda\eta\pi$

$\Lambda\eta\pi^+$ Invariant mass

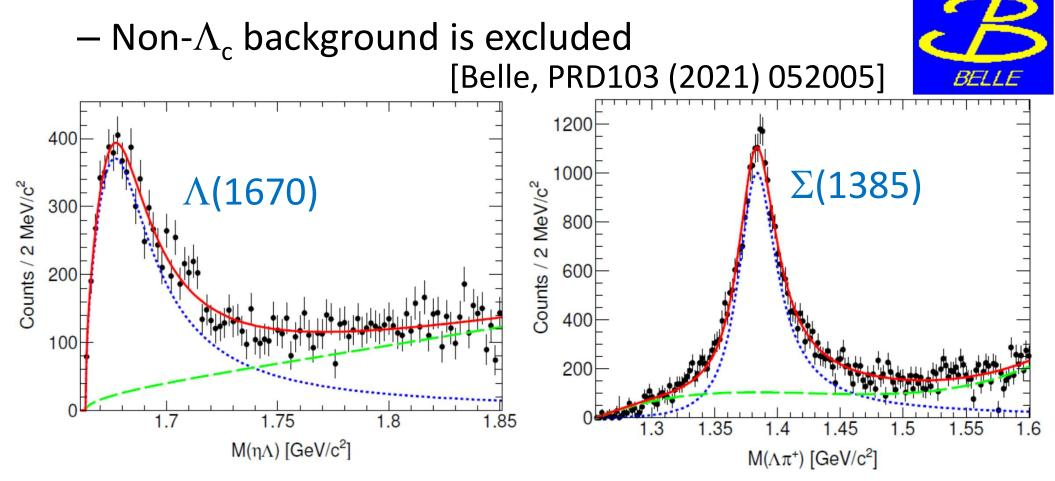


Dalitz plot



Resonances: $\Sigma(1385) \& \Lambda(1670)$

• For each M($\Lambda\eta$)/M($\Lambda\pi^+$) bin, count Λ_c in the $\Lambda\eta\pi^+$ mass spectrum



No hint for a new resonance

Results (1) – Branching ratios

Decay modes	$B(\text{Decay Mode})/\mathcal{B}(\Lambda_c^+ \to pK^-\pi^+)$
$\Lambda_c^+ \to \eta \Lambda \pi^+$	$0.293 \pm 0.003 \pm 0.014$
$\Lambda_c^+ ightarrow \eta \Sigma^0 \pi^+$ New	$0.120 \pm 0.006 \pm 0.006$
$\Lambda_c^+ \to \Lambda(1670)\pi^+;$ $\Lambda(1670) \to \eta\Lambda$ New	$(5.54 \pm 0.29 \pm 0.72) \times 10^{-2}$
$\Lambda_c^+ \to \eta \Sigma(1385)^+$	$0.192 \pm 0.006 \pm 0.016$

- $\Lambda(1670)\pi^+$, $\Sigma^0\eta\pi^+$ modes: first measurements
- $\Lambda\eta\pi^+$ and $\Sigma(1385)^+\eta$: consistent with PDG & more precise
 - $\Lambda\eta\pi^+$: (1.84±0.26)%/(6.28±0.32)%
 - $\Sigma(1385)^+\eta$: (0.91±0.20)%/(6.28±0.32)%

Results (2) – Mass & width

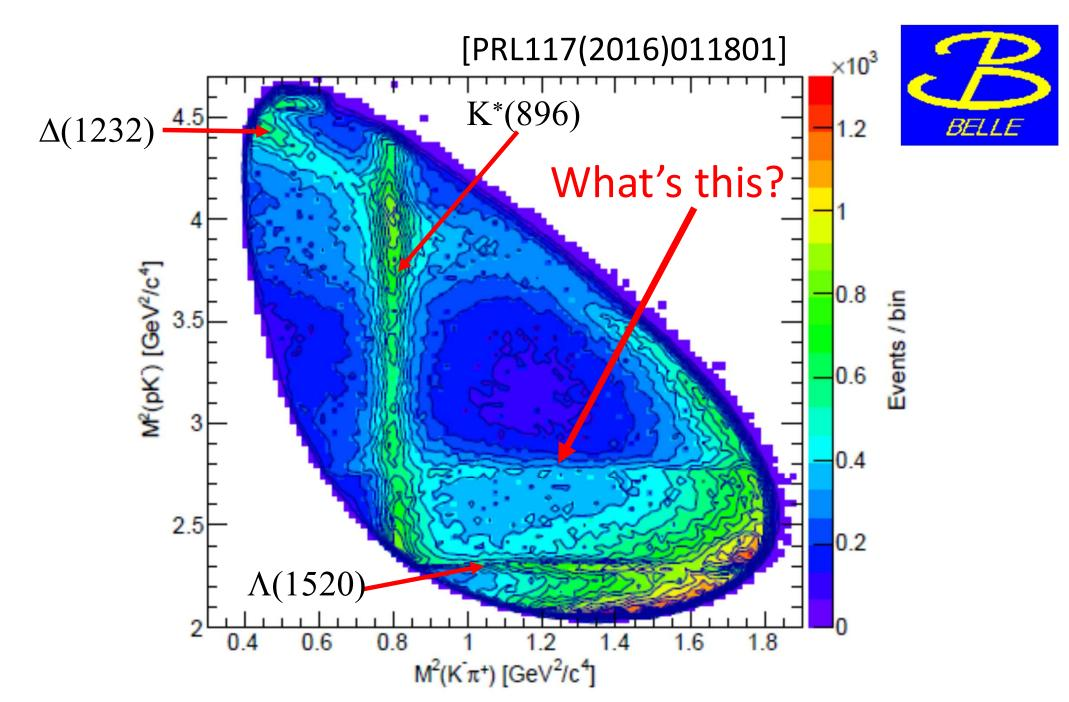
Resonances	Mass $[MeV/c^2]$	Width [MeV]
$\Lambda(1670)$ New	$1674.3 \pm 0.8 \pm 4.9$	$36.1 \pm 2.4 \pm 4.8$
$\Sigma(1385)^{+}$	$1384.8 \pm 0.3 \pm 1.4$	$38.1 \pm 1.5 \pm 2.1$

- $\Sigma(1385)^+$: consistent with PDG within uncertainty
- Λ(1670): determined from peaking structure for the first time with a good accuracy.

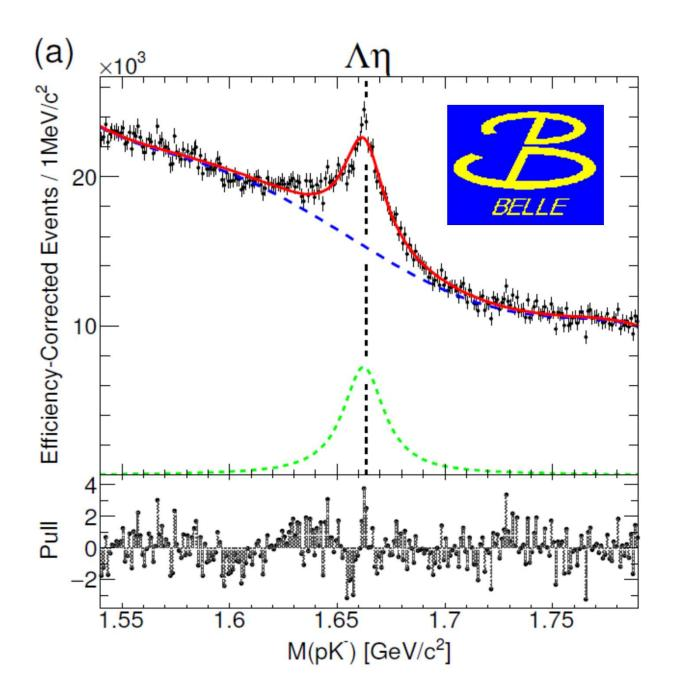
14

2. Identification of Threshold cusp in $\Lambda_c \rightarrow p K^- \pi^+$ [PRD108.L031104(2023)]

Peak structure in $\Lambda_c \rightarrow pK^-\pi^+$



Fit to Breit-Wigner

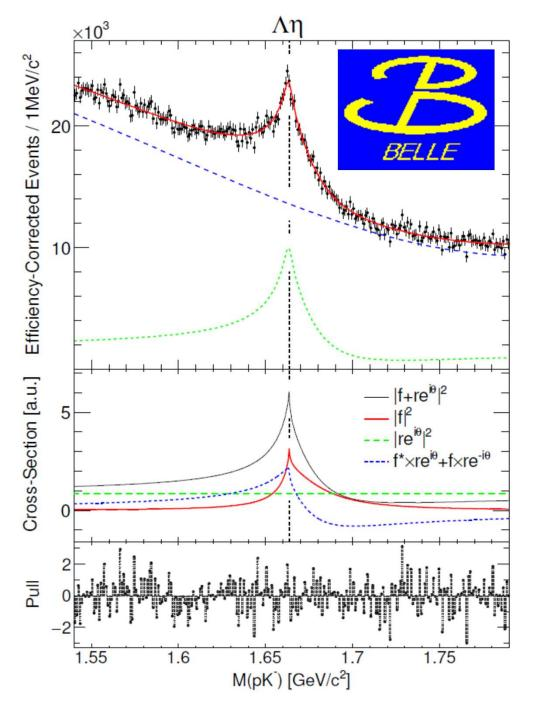


 Not very good especially near the peak.

 Best χ²/DOF: 308/243

[arXiv:2209.00050, submitted to PRL]

Fit to Flatte



$$\frac{dN}{dm} \propto |f(m) + re^{i\theta}|^2$$

f(m): non-relativistic Flatte $\frac{1}{m - m_f + \frac{i}{2} \left(\Gamma' + \bar{g}_{\Lambda \eta} k\right)}$

- Improved near the peak
- Best χ^2 /DOF: 257/243 – Better than BW by 7σ

Threshold cusp

• The fit explains the peak as a threshold cusp with nearby $\Lambda(1670)$

→ First identification of a threshold cusp from the spectrum shape

• Obtained $\Lambda(1670)$ parameters are consistent with those measured in $\Lambda_c \rightarrow \Lambda \eta \pi^+$

	Present result	$\Lambda\eta\pi^+$ mode
Mass	1674.4	$1674.3 \pm 0.8 \pm 4.9$
Width	$50.3 \pm 2.9^{+4.2}_{-4.0}$	$36.1\pm2.4\pm4.8$

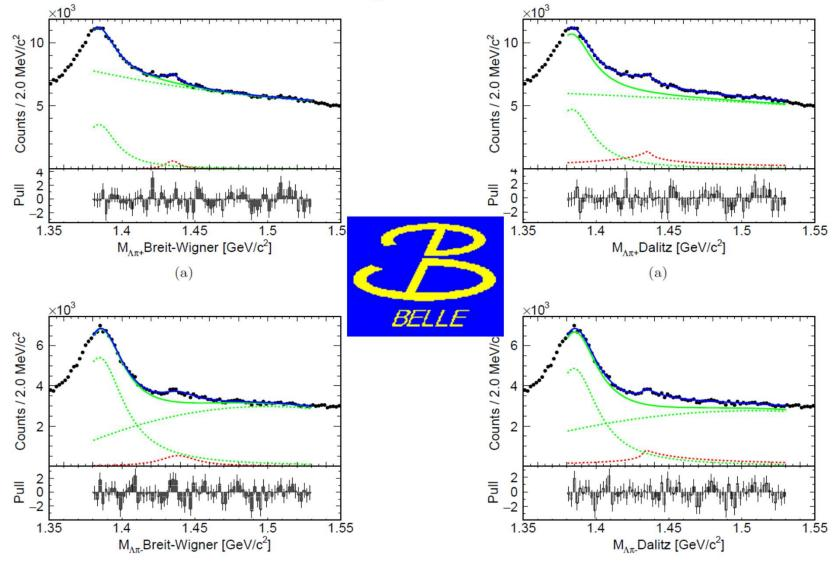
How about other near-threshold exotic hadrons?
 – They may be actually threshold cusps!

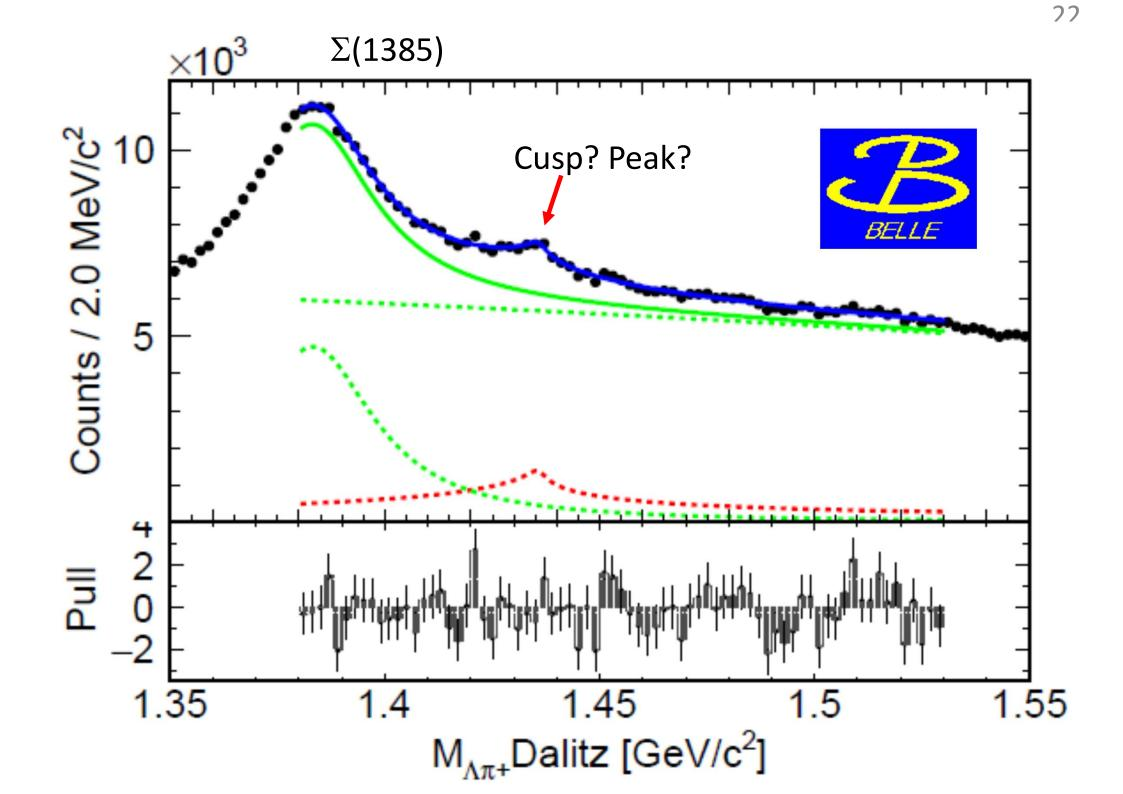
3. Peak at KN threshold in $\Lambda_c \to \Lambda \pi^+ \pi^+ \pi^-$ [PRL130(2023)151903]

Peak at $\overline{K}N$ threshold in $\Lambda_c \to \Lambda \pi^+ \pi^+ \pi^-$

21

- Cusp candidates are observed in $\Lambda \pi^{\pm}$ invariant mass spectra, from $\Lambda_{\rm c}$ decay





2 fitting models

1. Standard Breit-Wigner

$$f_{BW} = \frac{\Gamma/2}{(E - E_{BW})^2 + \Gamma^2/4},$$

2. Dalitz model (cusp) [Czech. J. Phys. B**32**, 1021 (1982)] For $\overline{K}N(I = 1)$ scattering length A=a+ib and decay momentum k/ κ (=|k| below the threshold)

$$f_D = \frac{4\pi b}{(1+kb)^2 + (ka)^2}, E > m_{\bar{K}N}$$
$$= \frac{4\pi b}{(1+\kappa a)^2 + (\kappa b)^2}, E < m_{\bar{K}N},$$

neglecting decay form factor

Fitting results

1. Breit-Wigner

Mode	$E_{BW} [{\rm MeV}/c^2]$	$\Gamma [{\rm MeV}/c^2]$	χ^2 / NDF
$\Lambda \pi^+$	1434.3 ± 0.6	11.5 ± 2.8	74.4/68
$\Lambda\pi^{-}$	1438.5 ± 0.9	33.0 ± 7.5	92.3/68

2. Dalitz model (cusp)

Mode	$a[\mathrm{fm}]$	$b[\mathrm{fm}]$	χ^2 / NDF
$\Lambda \pi^+$	0.48 ± 0.32	1.22 ± 0.83	68.9/68
$\Lambda \pi^{-}$	1.24 ± 0.57	0.18 ± 0.13	78.1/68

Dalitz model gives slightly better χ^2 , but the difference is not significant.

Results & discussions

- 1. Breit-Wigner Mass +: $1434.3 \pm 0.6^{+0.9}_{-0.0} \text{ MeV/c}^2$ $-: 1438.5 \pm 0.9^{+0.2}_{-2.5} \text{ MeV/c}^2$ Width +: $11.5 \pm 2.8^{+0.1}_{-5.3} \text{ MeV}$ $-: 33.0 \pm 7.5^{+0.1}_{-23.6} \text{ MeV}$
- Significance 7.5(6.2) σ
- This interpretation implies the existence of an exotic state, $\Sigma(1435)$.

Results & discussions

- 2. Dalitz (cusp) $a +: 0.48 \pm 0.32^{+0.38}_{-0.01} \text{ fm}$ $-: 1.24 \pm 0.57^{+1.56}_{-0.16} \text{ fm}$ $b +: 1.22 \pm 0.83^{+2.54}_{-0.18} \text{ fm}$ $-: 0.18 \pm 0.13^{+0.00}_{-0.20} \text{ fm}$
- Many theories predict a cusp here.
 - Due to the attraction between \overline{K} and N in the I=1 channel
- Obtained scattering lengths are larger than most theories, but with large uncertainties (Also, form factor is ignored.)

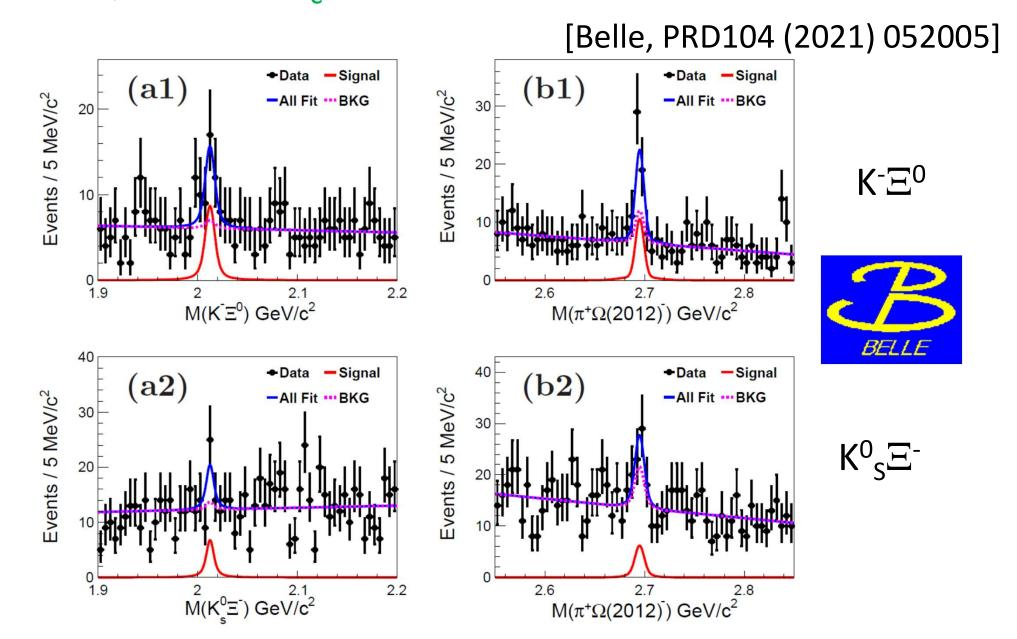
4. $\Omega_{c} \rightarrow \Omega(2012)\pi^{+}$ [Belle, PRD104 (2021) 052005]

Ω(2012)

28

- Discovered in Υ(1-3S) decay.
- How about [Belle, PRL121 (2018) 052003] other channels? 160 (a) Combinations/2.5 MeV/c² 14 $\Xi^0 K^-$ 120 – E.g., 100 $\Omega_c \rightarrow \Omega(2012)\pi^+?$ 20 (b) 350 Combinations/2.5 MeV/c² 30 200 $\Xi^{-}K_{s}^{0}$ 150 100 50 0 1.9 1.95 2.05 2.1 2.15 2 2.2 BELLE $M(\Xi K) GeV/c^2$

 $\Omega_{c} \rightarrow \Omega(2012)\pi^{+}$ Decay mode: $\Omega_{c} \rightarrow (\Omega^{*}\pi^{+}) \rightarrow \Xi K \pi^{+}$

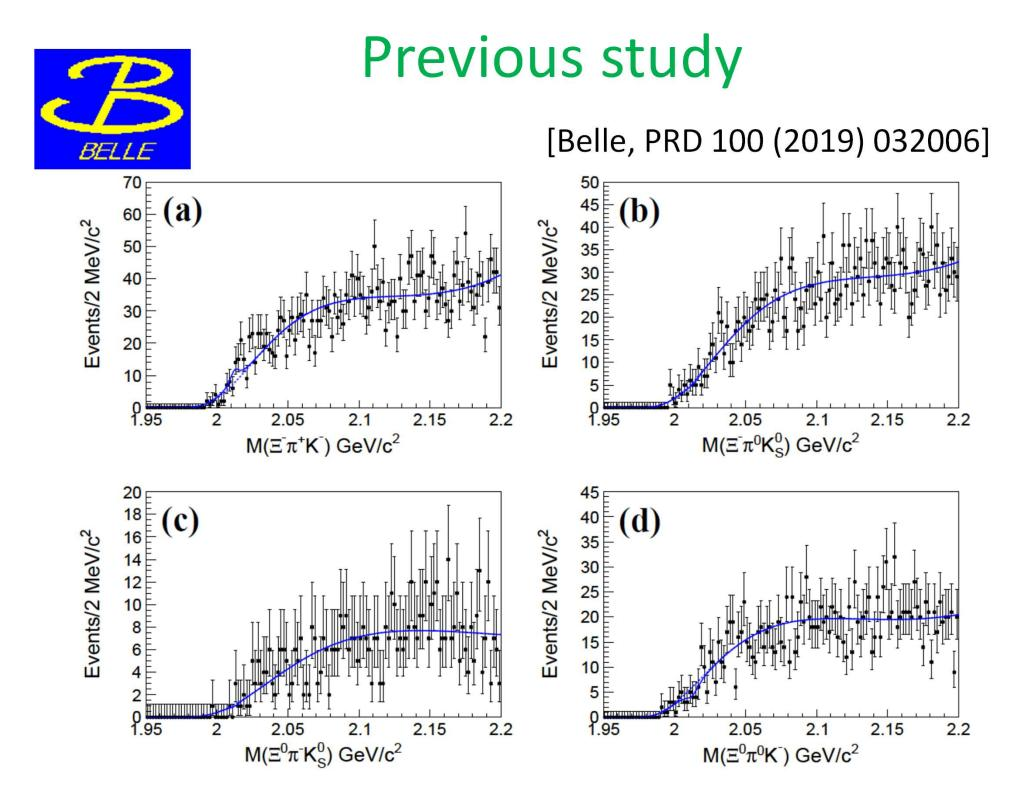


29

5. $\Omega(2012)$ $\rightarrow \Xi(1530)\overline{K}$ [arXiv:2207.03090]

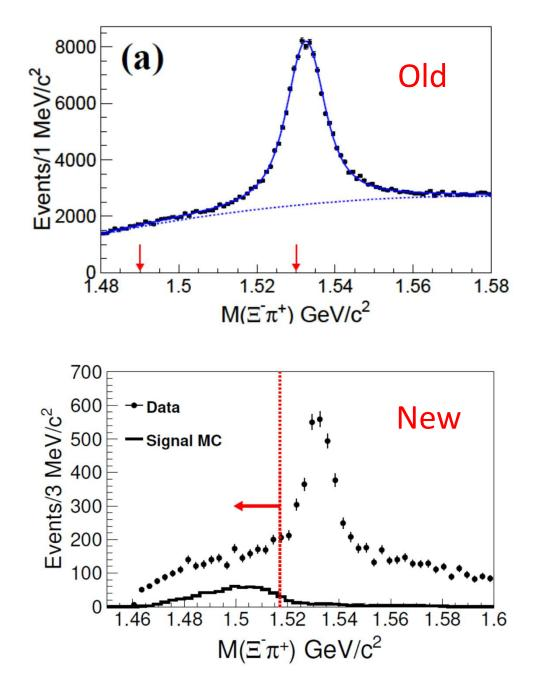
$\Omega(2012) \rightarrow \Xi(1530)\overline{K}$

- Quark model: 1P orbital excited states expected in this mass region: J^P=1/2⁻ and 3/2⁻
- The narrow width favors a J^P=3/2⁻ state, of which decay to ΞK is D-wave and thus suppressed.
- However, there are claims that
 it could be a £(1530)K hadronic molecule
 [PRD 98 (2018) 054009, PRD 98 (2018) 056013, ...]
- If this is the case, Ξ(1530)K would be the main decay mode



What's the difference?

- Choice of Ξ (1530)
 - Phase space is very limited
 - Lighter mass region has larger phase space
 - The region chosen is now completely off-peak



New result

[arXiv:2207.03090] 70 (a)60 Events/3 MeV/c² 50 BELLE 40 30 20 10 0 2.15 2.2 1.95 2.05 2.1 2 $M(\Xi^{-}\pi^{+}K^{-})$ (GeV/c²) Signal seen!

New result (cont.)

• Branching ratio: 3 body ($\Xi K\pi$) vs 2 body (ΞK) $R = 0.97 \pm 0.24 \pm 0.07$

Consistent with molecular model

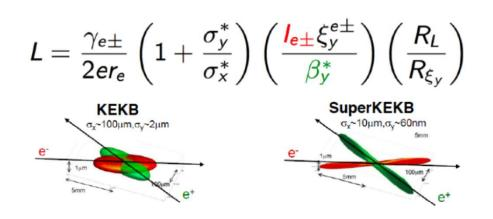
 Effective coupling=(partial width)/(phase space) ΞKπ: (41.1 ± 35.8 ± 6.0) × 10⁻² ΞK: (1.7 ± 0.3 ± 0.3) × 10⁻² → coupling to ΞKπ is much stronger (assuming no non-resonant contribution)

6. Belle II prospects

SuperKEKB and Belle II

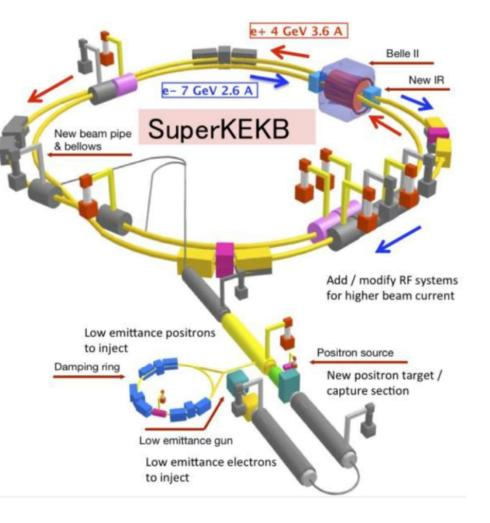
Upgrade for SuperKEKB and Belle II to achieve 30x peak \angle

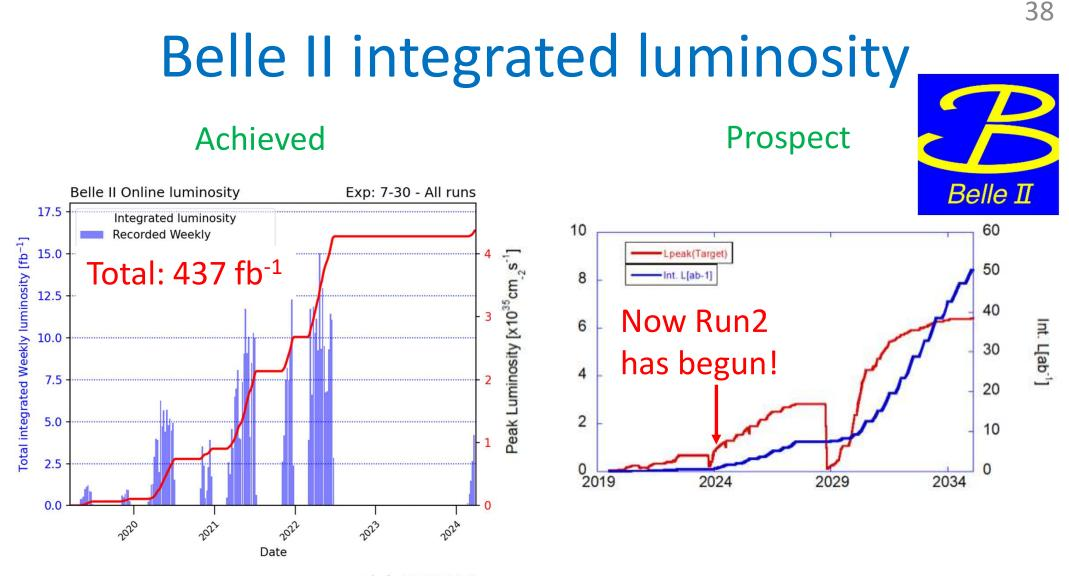
- Reduction in the beam size by 1/20 at the IP.
- **Doubling** the beam currents.



- ► First turns achieved Feb. 2016
- ► Beam-background studies ongoing

Goal: x50 more statistics than Belle





- Instantaneous luminosity already exceeded Belle
 → New record: 4.7x10³⁴ cm⁻²s⁻¹ in June 2022.
- Integrated luminosity will exceed Belle within a few years
- Goal: 50 ab⁻¹ around 2035.

Belle II detector

Superconducting solenoid (1.5 T)

K_L and μ detector

Electromagnetic calorimeter CsI(TI), waveform sampling

Tracking detector

Drift chamber (He + C_2H_6) of small cell, longer lever arm with fast readout electronics

Silicon vertex detecto

- 1→2 layers DEPFET (pixel)
- 4 outer layers DSSD

Better performance even at the higher trigger rate and beam background

Resistive plate chamber (outer barrel)
 Scintillator + MPPC

(inner 2 barrel layers, end-caps)

Particle ID detectors

TOP (Time-of-Propagation) counter (barrel)
 Aerogel RICH (forward end-cap)

Trigger and DAQ Max L1 rate: 0.5→30 kHz Pipeline readout

GRID computing

Summary & prospects

- Belle is not only for quarkonia, but for hyperons, too.
- Topics of the day
 - $-\Lambda_c \rightarrow \Lambda \eta \pi^+$ and Λ (1670)
 - Identification of Threshold cusp in $\Lambda_c \rightarrow p K^- \pi^+$
 - Peak at $\overline{K}N$ threshold in $\Lambda_c \to \Lambda \pi^+ \pi^+ \pi^-$
 - $-\Omega_{c} \rightarrow \Omega(2012)\pi^{+}$
 - $\, \Omega(2012) \not \rightarrow \Xi(1530) \overline{K}$
- More results are expected from Belle II
 - Instantaneous luminosity is already higher than Belle
 - Goal: 50 times higher statistics around 2035.